

## NATIONAL

National Survey for the National Ethnic Press and Media Council of Canada

Field Dates: April 22-24, 2025

Release Date: April 25, 2025





# Ontario's Most Accurate Polling Firm.

Most accurate polling firm of the 2025 Ontario Provincial Election.






Liaison surveyed a random sample of 1,500 Canadian voters through Interactive Voice Recording (IVR) from April 22nd to April 24th, 2025

Responses were weighted using demographic and geographic information to targets based on the 2021 Census.

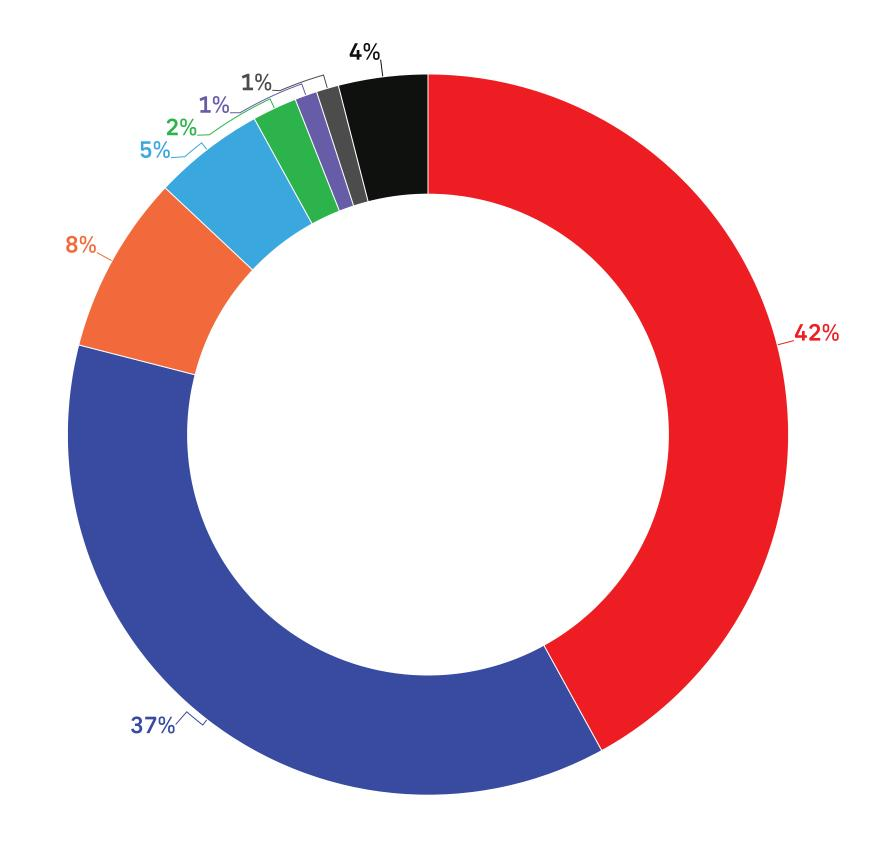
The margin of error for survey results is ± 2.53 percentage points, 19 times out of 20 for the total. Margin of error is higher for sub samples.

Results may not add up to 100 due to rounding.




#### **Voting Intent - National**

Q: If a Federal Election were held today, which party would you vote for?



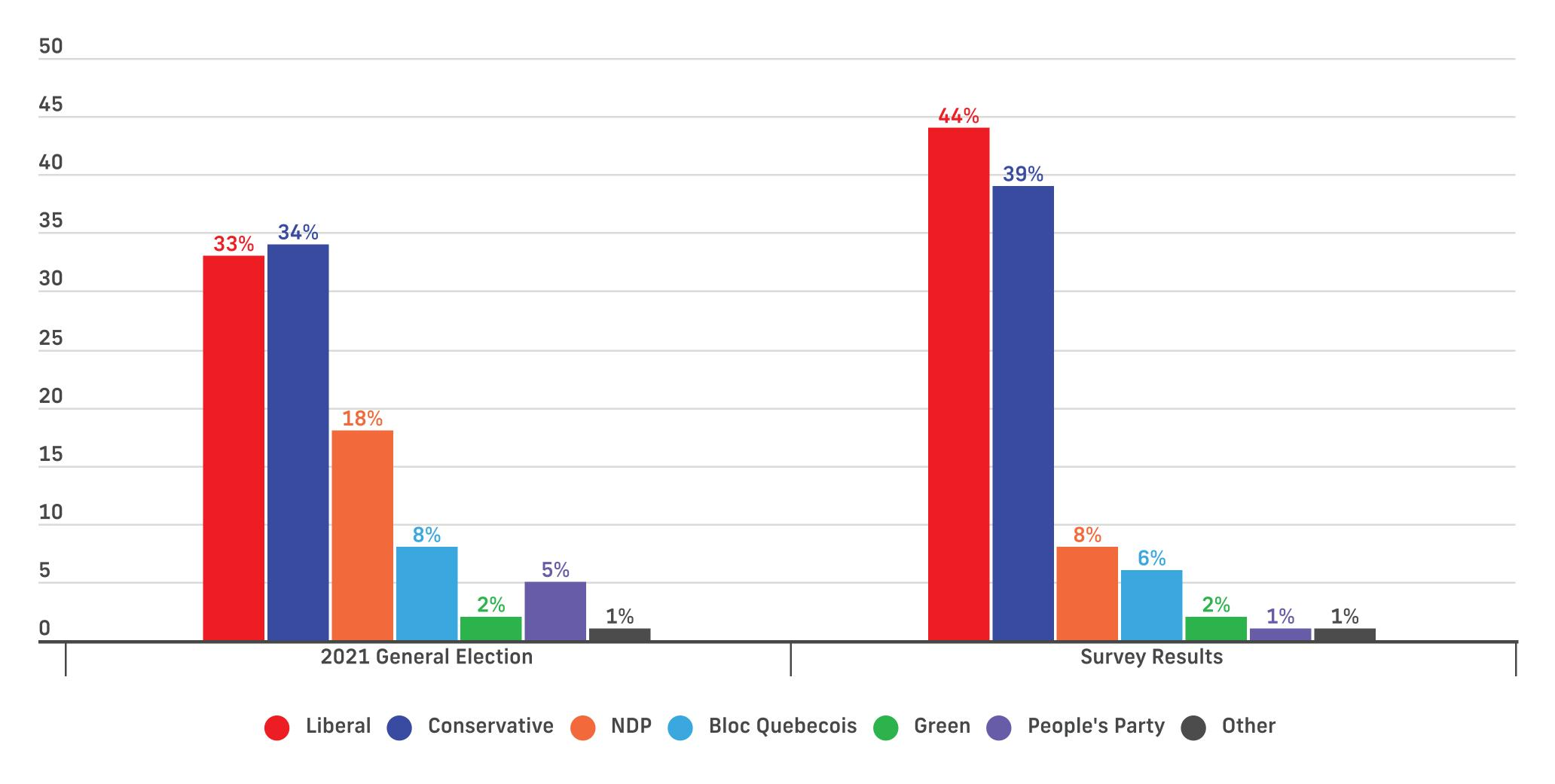







#### **Voting Intent - Federal - Decided & Leaning Only**

Q: If a Federal Election were held today, which party would you vote for? & (Undecided Only): And which party are you leaning towards?

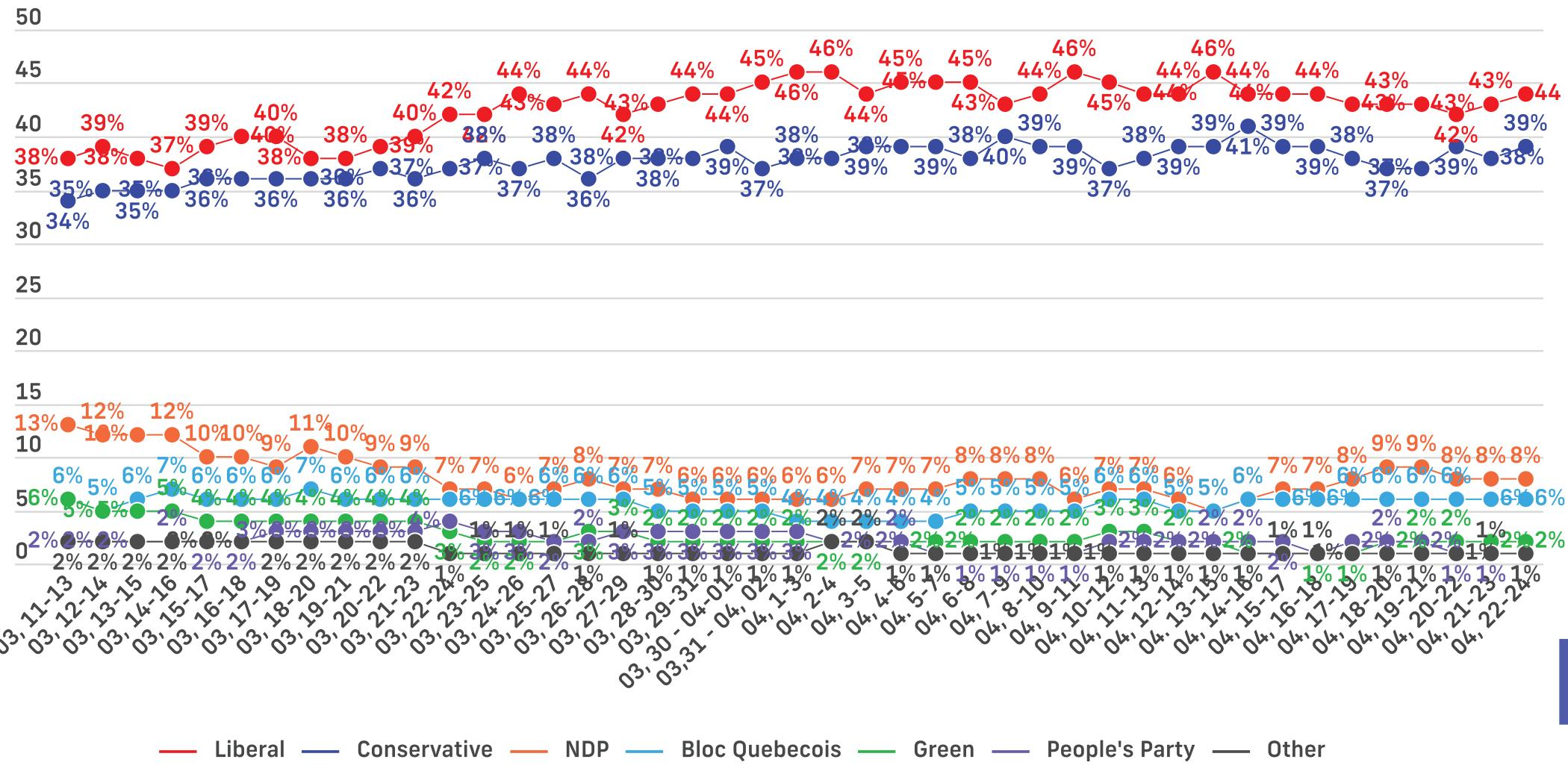







#### **Voting Intent - National - Decided & Leaning Only**

Q: If a Federal Election were held today, which party would you vote for? & (Undecided Only): And which party are you leaning towards?



LIAISON



#### **Voting Intent - National**

Q: If a Federal Election were held today, which party would you vote for? Undecided Only: And which party are you leaning towards?

#### **All Voters**

	All	Female	Male	Other	18-34	35-49	50-64	65+	ATL	QC	ON	MB/SK	AB	ВС
Liberal Party led by Mark Carney	<b>42</b> %	43%	41%	<b>41</b> %	<b>42</b> %	39%	44%	42%	48%	39%	46%	36%	30%	<b>42</b> %
Conservative Party led by Pierre Poilievre	37%	36%	38%	38%	41%	40%	33%	35%	38%	22%	39%	<b>42</b> %	60%	39%
NDP led by Jagmeet Singh	8%	8%	9%	5%	<b>7</b> %	9%	8%	8%	5%	8%	8%	9%	5%	11%
Bloc Québécois led by Yves-François Blanchet	5%	5%	<b>7</b> %	2%	<b>4</b> %	<b>4</b> %	6%	<b>7</b> %	-	24%	-	-	-	-
Green Party led by Elizabeth May	2%	2%	1%	2%	1%	3%	1%	1%	<b>4</b> %	1%	2%	1%	2%	1%
People's Party led by Maxime Bernier	1%	1%	1%	0%	1%	1%	2%	0%	2%	1%	1%	3%	1%	1%
Other Party or Candidate	1%	1%	1%	2%	1%	0%	2%	1%	0%	1%	1%	3%	1%	0%
Undecided	<b>4</b> %	<b>4</b> %	3%	10%	2%	<b>4</b> %	3%	6%	2%	4%	3%	6%	2%	6%
Sample (Unweighted)	1500	729	702	69	398	363	384	355	100	350	580	95	165	210
Weighted	1500	732	697	71	400	364	382	354	101	347	581	96	166	209

#### **Decided & Leaning**

	All	Female	Male	Other	18-34	35-49	50-64	65+	ATL	QC	ON	MB/SK	AB	BC
Liberal Party led by Mark Carney	44%	<b>45</b> %	<b>42</b> %	48%	43%	40%	<b>47</b> %	<b>45</b> %	49%	<b>41</b> %	48%	<b>37</b> %	32%	<b>45</b> %
Conservative Party led by Pierre Poilievre	39%	38%	39%	40%	42%	41%	34%	37%	39%	23%	40%	<b>45</b> %	61%	41%
NDP led by Jagmeet Singh	8%	8%	8%	5%	<b>7</b> %	9%	<b>7</b> %	8%	<b>5</b> %	<b>7</b> %	8%	10%	<b>4</b> %	<b>11</b> %
Bloc Québécois led by Yves-François Blanchet	6%	5%	<b>7</b> %	2%	4%	5%	<b>7</b> %	<b>7</b> %	-	25%	-	-	-	-
Green Party led by Elizabeth May	2%	2%	2%	<b>4</b> %	2%	3%	1%	2%	<b>4</b> %	2%	2%	<b>1</b> %	2%	1%
People's Party led by Maxime Bernier	1%	1%	1%	0%	1%	1%	2%	0%	2%	1%	1%	4%	1%	1%
Other Party or Candidate	1%	1%	1%	2%	1%	0%	2%	1%	0%	1%	1%	3%	1%	0%
Sample (Unweighted)	1485	719	697	69	397	359	378	351	100	343	576	95	163	208
Weighted	1485	724	691	71	399	360	378	348	100	341	577	96	166	205



### **GET IN TOUCH**



+1 416-483-2335



liaison.ca



2586A Yonge Street, Suite 2B Toronto, Ontario, Canada

