

SASKATOON

Saskatoon Survey for the National Ethnic Press and Media Council of Canada

Field Dates: March 29-30, 2025

Release Date: March 31, 2025





Ontario's Most Accurate Polling Firm.

Most accurate polling firm of the 2025 Ontario Provincial Election.






Liaison surveyed a random sample of 603 Canadian voters in Saskatoon through Interactive Voice Recording (IVR) from March 29-30, 2025

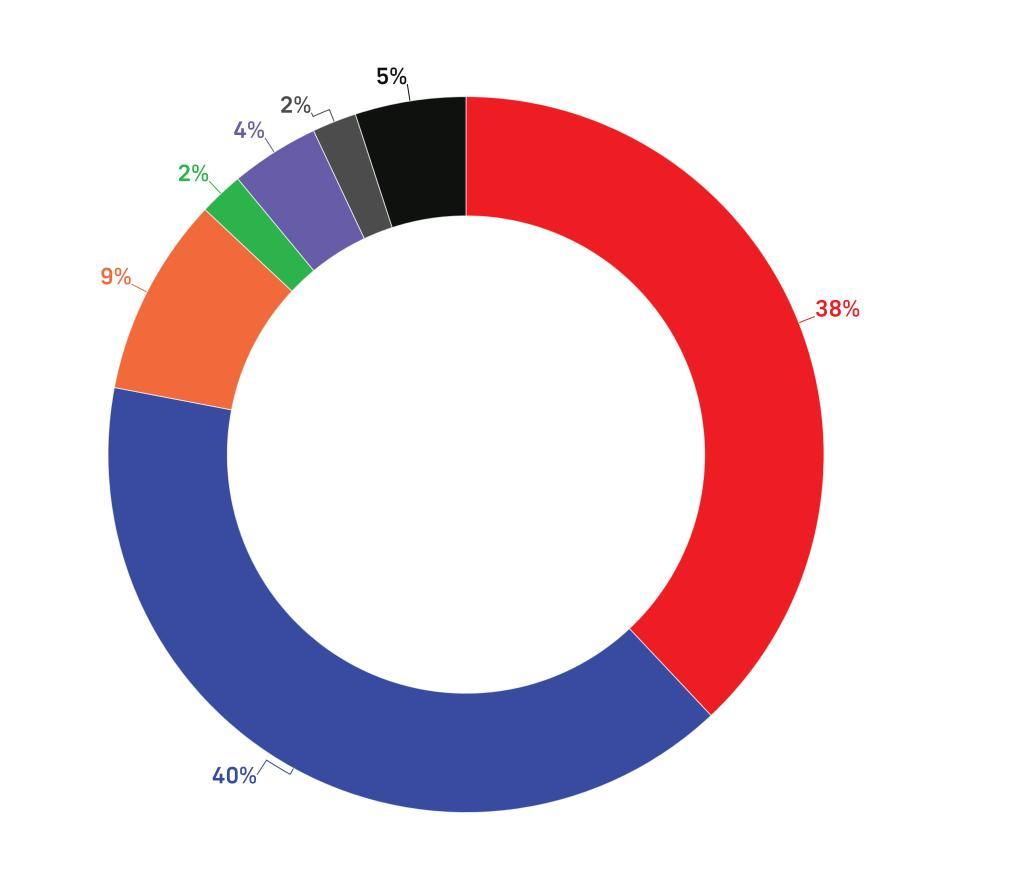
Responses were weighted using demographic and geographic information to targets based on the 2021 Census.

The margin of error for survey results is ± 3.99 percentage points, 19 times out of 20 for the total. Margin of error is higher for sub samples.

Results may not add up to 100 due to rounding.



Voting Intent - National - Saskatoon Only *Q: If a Federal Election were held today, which party would you vote for?*



Liberal Party led by Mark Carney — Conservative Party led by Pierre Poilievre — NDP led by Jagmeet Singh

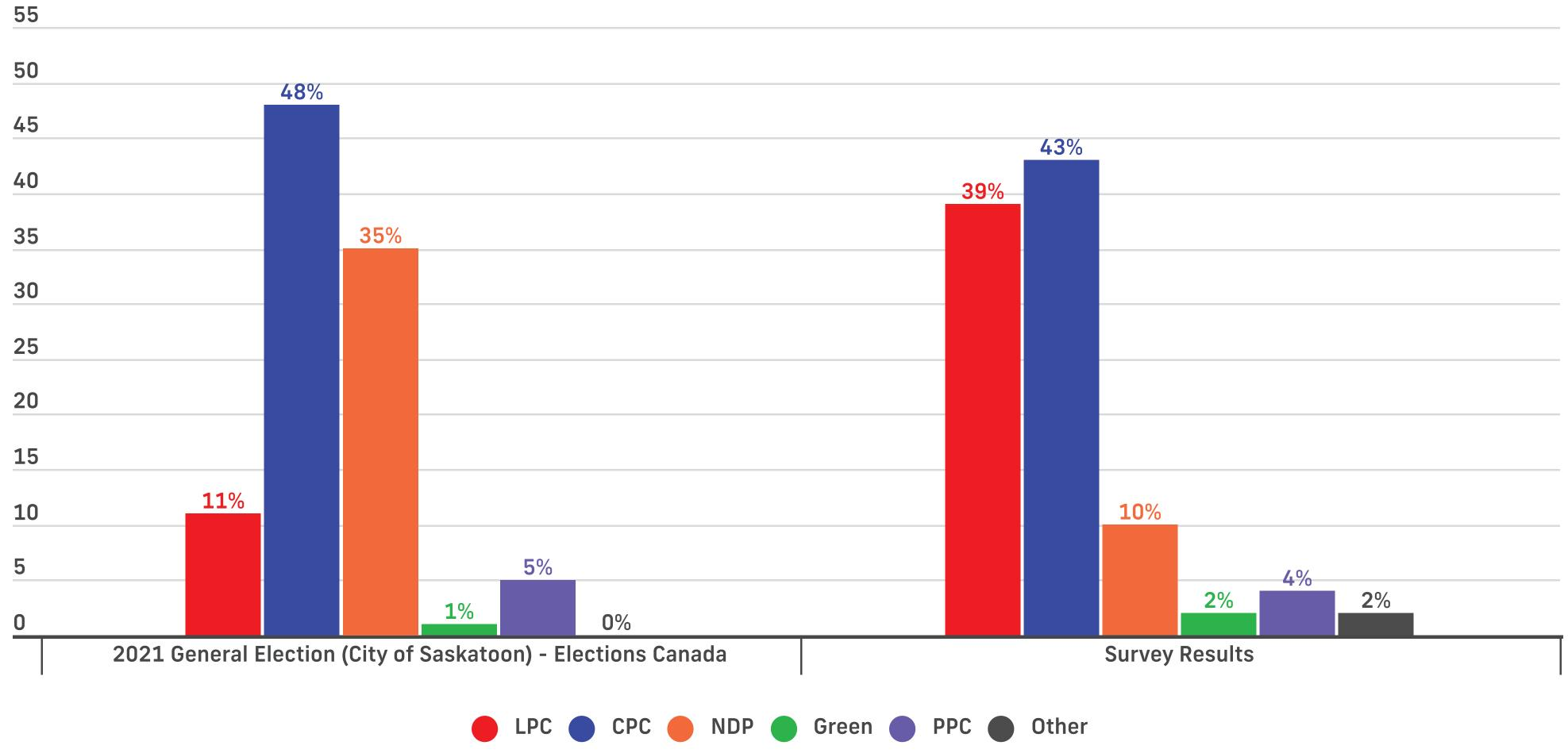
---- Green Party led by Elizabeth May ---- People's Party led by Maxime Bernier ---- Other Party or Candidate

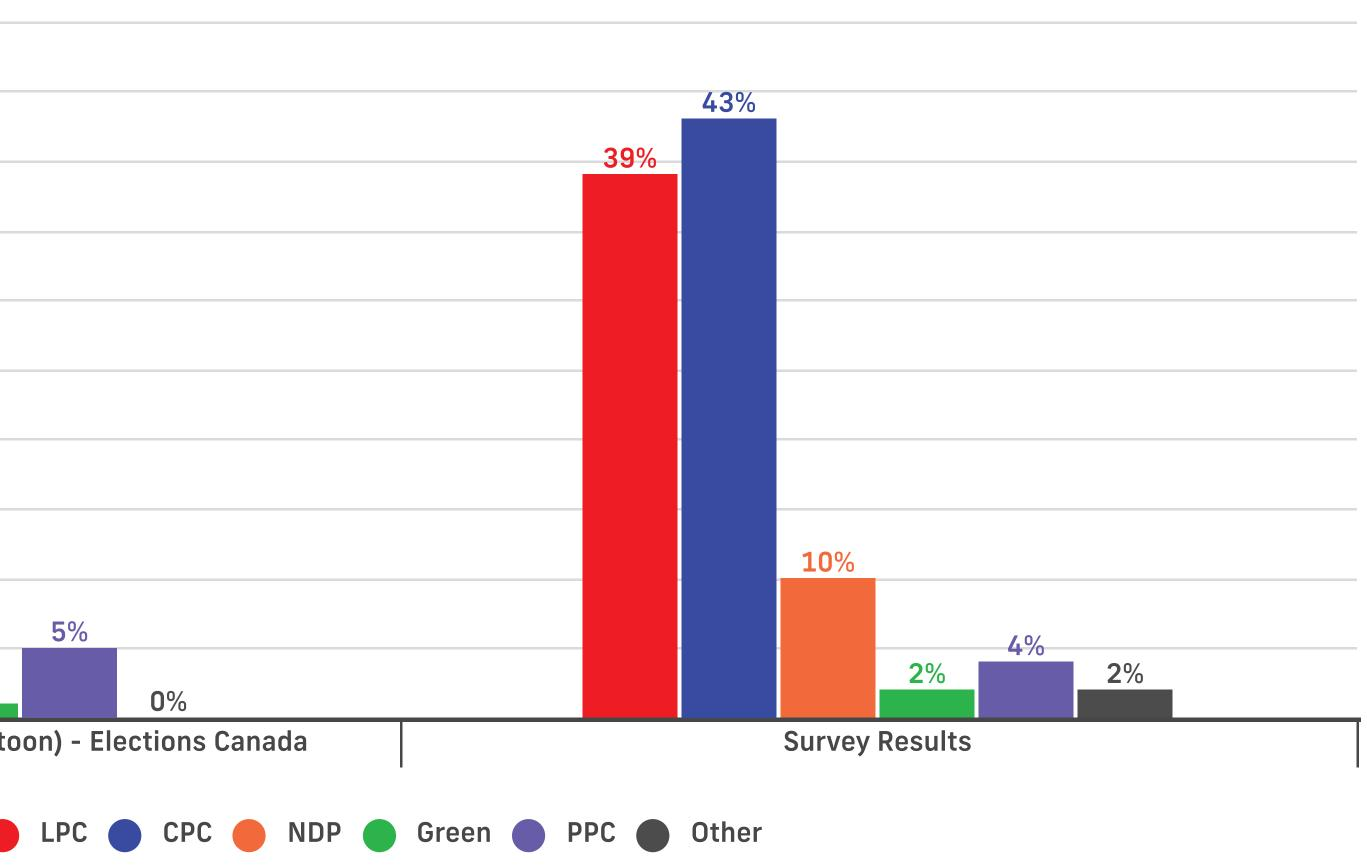
— Undecided



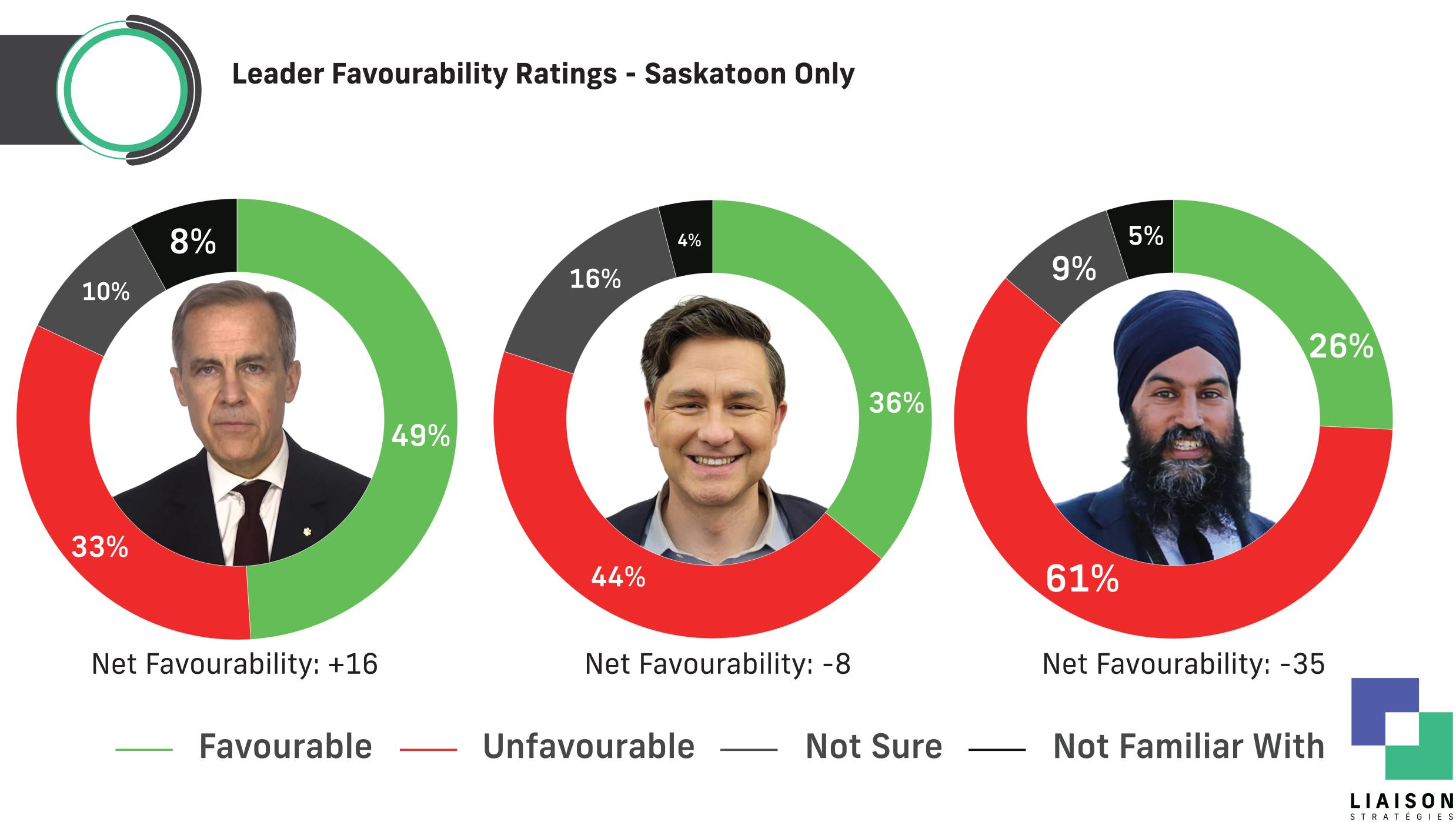



Voting Intent - Federal - Decided & Leaning Only - Saskatoon Only Q: If a Federal Election were held today, which party would you vote for? & (Undecided Only): And which party are you leaning towards?











Voting Intent - National - Saskatoon Only Undecided Only: And which party are you leaning towards?

| All voters | | | | | | | | | | | | | |
|--|-----|-------------|------|------------|-------------|-------|-------|-------------|--|--|--|--|--|
| | All | Female | Male | Other | 18-34 | 35-49 | 50-64 | 65+ | | | | | |
| Liberal Party led by Mark Carney | 38% | 45 % | 32% | 17% | 35% | 32% | 44% | 45 % | | | | | |
| Conservative Party led by Pierre Poilievre | 40% | 37% | 44% | 40% | 44 % | 46% | 35% | 33% | | | | | |
| NDP led by Jagmeet Singh | 9% | 9% | 9% | 19% | 11% | 10% | 5% | 8% | | | | | |
| Green Party led by Elizabeth May | 2% | 1% | 2% | 7% | 1% | 3% | 1% | 2% | | | | | |
| People's Party led by Maxime Bernier | 4% | 2% | 6% | 9% | 5% | 5% | 4% | 3% | | | | | |
| Other Party or Candidate | 2% | 1% | 3% | 4 % | 0% | 1% | 3% | 3% | | | | | |
| Undecided | 5% | 5% | 5% | 3% | 5% | 2% | 7% | 8% | | | | | |
| Sample (Unweighted) | 603 | 320 | 264 | 19 | 176 | 151 | 145 | 131 | | | | | |
| Weighted | 603 | 302 | 283 | 18 | 196 | 157 | 133 | 117 | | | | | |


Decided & Leaning

| | All | Female | Male | Other | 18-34 | 35-49 | 50-64 | 65+ |
|--|-------------|-------------|-------------|-------|-------------|-------------|-------------|-------------|
| Liberal Party led by Mark Carney | 39% | 47 % | 32% | 20% | 35% | 33% | 45 % | 47 % |
| Conservative Party led by Pierre Poilievre | 43 % | 40 % | 47 % | 40% | 46 % | 47 % | 41 % | 35% |
| NDP led by Jagmeet Singh | 10% | 9% | 10% | 19% | 13% | 10% | 5% | 9% |
| Green Party led by Elizabeth May | 2% | 2% | 2% | 7% | 1% | 4% | 1% | 2% |
| People's Party led by Maxime Bernier | 4% | 2% | 6% | 9% | 5% | 5% | 4 % | 3% |
| Other Party or Candidate | 2% | 1% | 3% | 4% | 0% | 1% | 3% | 4 % |
| Sample (Unweighted) | 592 | 313 | 261 | 18 | 172 | 149 | 141 | 130 |
| Weighted | 592 | 297 | 278 | 18 | 193 | 155 | 128 | 116 |
| | | | | | | | | |

Q: If a Federal Election were held today, which party would you vote for?

All Votors





Leader Favourability Ratings - Saskatoon Only *Q: Do you have a favourable or unfavourable opinion of...*


Mark Carney

| | All | Female | Male | Other | 18-34 | 35-49 | 50-64 | 65+ | Liberal | Conservative | NDP | Undecided |
|---------------------|-------------|--------|-------------|-------------|-------------|-------------|-------------|-----|---------|--------------|-------------|-----------|
| Favourable | 49 % | 53% | 46 % | 39% | 49 % | 43 % | 52 % | 55% | 87% | 19% | 57 % | 32% |
| Unfavourable | 33% | 28% | 37% | 45 % | 31% | 33% | 34% | 32% | 4% | 58 % | 21% | 26% |
| Not Sure | 10% | 10% | 10% | 4% | 11% | 14% | 9% | 5% | 5% | 10% | 19% | 33% |
| Not Familiar With | 8% | 9% | 6% | 12% | 8% | 10% | 5% | 7% | 3% | 12% | 3% | 8% |
| Sample (Unweighted) | 603 | 320 | 264 | 19 | 176 | 151 | 145 | 131 | 240 | 237 | 52 | 32 |
| Weighted | 603 | 302 | 283 | 18 | 196 | 157 | 133 | 117 | 229 | 244 | 53 | 31 |

Pierre Poilievre

| | All | Female | Male | Other | 18-34 | 35-49 | 50-64 | 65+ | Liberal | Conservative | NDP | Undecided |
|---------------------|-------------|-------------|------|-------------|-------------|-------------|-------------|-------------|---------|--------------|-----|-----------|
| Favourable | 36% | 33% | 38% | 39% | 36% | 37% | 34% | 35% | 8% | 69% | 6% | 12% |
| Unfavourable | 44 % | 49 % | 39% | 44 % | 43 % | 48 % | 41 % | 45 % | 72% | 12% | 76% | 48% |
| Not Sure | 16% | 15% | 18% | 8% | 17 % | 15% | 18% | 14% | 16% | 17% | 10% | 35% |
| Not Familiar With | 4 % | 3% | 5% | 9% | 4 % | 0% | 7% | 6% | 4% | 2% | 7% | 5% |
| Sample (Unweighted) | 603 | 320 | 264 | 19 | 176 | 151 | 145 | 131 | 240 | 237 | 52 | 32 |
| Weighted | 603 | 302 | 283 | 18 | 196 | 157 | 133 | 117 | 229 | 244 | 53 | 31 |





Leader Favourability Ratings - Saskatoon Only *Q: Do you have a favourable or unfavourable opinion of...*

| | All | Female | Male | Other | 18-34 | 35-49 | 50-64 | 65+ | Liberal | Conservative | NDP | Undecided |
|---------------------|-------------|-------------|-------------|-------------|-------------|-------------|-------|-----|-------------|--------------|-------------|-------------|
| Favourable | 26% | 27% | 25% | 14% | 24 % | 26 % | 30% | 22% | 43 % | 2% | 67 % | 18 % |
| Unfavourable | 61 % | 59 % | 62 % | 67 % | 61 % | 66% | 54% | 61% | 39% | 93% | 21 % | 32% |
| Not Sure | 9% | 9% | 8% | 9% | 7% | 6% | 11% | 11% | 12% | 3% | 7% | 31% |
| Not Familiar With | 5% | 4 % | 6% | 10% | 8% | 1% | 5% | 6% | 7% | 2% | 5% | 18% |
| Sample (Unweighted) | 603 | 320 | 264 | 19 | 176 | 151 | 145 | 131 | 240 | 237 | 52 | 32 |
| Weighted | 603 | 302 | 283 | 18 | 196 | 157 | 133 | 117 | 229 | 244 | 53 | 31 |

Jagmeet Singh



GET IN TOUCH



+1 416-483-2335



liaison.ca



2586A Yonge Street, Suite 2B Toronto, Ontario, Canada

